Clinical Role of Platelet Function Testing: Short Overview of Recent European and American Expert Consensus Papers



Dániel Aradi MD PhD

Interventional Cardiologist
Assistant professor
Head of Thrombosis Research
Heart Center Balatonfüred
HUNGARY



CONFLICTS OF INTERESTS

CONSULTING/RESEARCH GRANTS:

- Verum Diagnostica

• LECTURE FEES:

- Roche
- Verum Diagnostica
- DSI/Lilly
- AstraZeneca
- Krka
- Bayer
- Pfizer

BACKGROUND

European Heart Journal Advance Access published September 25, 2013



European Heart Journal doi:10.1093/eurheartj/eht375

CURRENT OPINION

Expert position paper on the role of platelet function testing in patients undergoing percutaneous coronary intervention

<u>Dániel Aradi¹</u>,*, Robert F. Storey², András Komócsi³, Dietmar Trenk⁴, Dietrich Gulba⁵, Róbert Gábor Kiss⁶, Steen Husted⁷, Laurent Bonello⁸, Dirk Sibbing⁹, Jean-Philippe Collet¹⁰, and Kurt Huber¹¹, on behalf of the Working Group on Thrombosis of the European Society of Cardiology

BACKGROUND

Published online September 26, 2013

Accepted Manuscript

Consensus and Update on the Definition of On-Treatment Platelet Reactivity to ADP Associated with Ischemia and Bleeding

Udaya S. Tantry, PhD Laurent Bonello, MD, PhD <u>Daniel Aradi</u>, MD, PhD Matthew J. Price, MD Young-Hoon Jeong, MD, PhD Dominick J. Angiolillo, MD, PhD Gregg W. Stone, MD Nick Curzen, BM (hons), PhD Tobias Geisler, MD Jurrien ten Berg, MD, PhD Ajay Kirtane, MD, SM Jolanta Siller-Matula, MD, PhD Elisabeth Mahla, MD Richard C. Becker, MD Deepak L. Bhatt, MD, MPH Ron Waksman, MD Sunil V. Rao, MD Dimitrios Alexopoulos, MD Rossella Marcucci, MD, PhD Jean-Luc Reny, MD, PhD Dietmar Trenk, PhD Dirk Sibbing, MD Paul A. Gurbel, MD



GUIDELINE RECOMMENDATIONS

Clinical guideline recommendations regarding platelet function testing				
ESC guidelines on myocardial revascularization 2010	Monitoring of antiplatelet response by platelet function assays is currently used for clinical research, but not in daily clinical practice.	III	С	
ESC NSTE-ACS guidelines 2011	Platelet function testing may be considered in selected cases when clopidogrel is used. Several trials currently under way may clarify the impact of adapting therapy on the basis of the results of platelet reactivity assays, but, so far, the routine clinical use of platelet function tests in clopidogrel-treated patients with ACS cannot be recommended.	llb	В	
ACC/AHA/SCAI PCI guidelines 2011	Platelet function testing may be considered in patients at high risk for poor clinical outcomes. In patients treated with clopidogrel with high platelet reactivity, alternative agents, such as prasugrel or ticagrelor, might be considered. The routine clinical use of platelet function testing to screen patients treated with clopidogrel who are undergoing PCI is not recommended.	llb	С	
ACCF/AHA UA/NSTEMI guidelines 2012	Platelet function testing to determine platelet inhibitory response in patients with UA/NSTEMI (or, after ACS and PCI) on P2Y ₁₂ -receptor inhibitor therapy may be considered if results of testing may alter management.	llb	В	
ESC STEMI guidelines 2012	No specific recommendation.	-	-	
ACCF/AHA STEMI guidelines 2013	The roles of platelet function testing and genetic screening for clopidogrel metabolism in the acute phase of STEMI care are uncertain.			

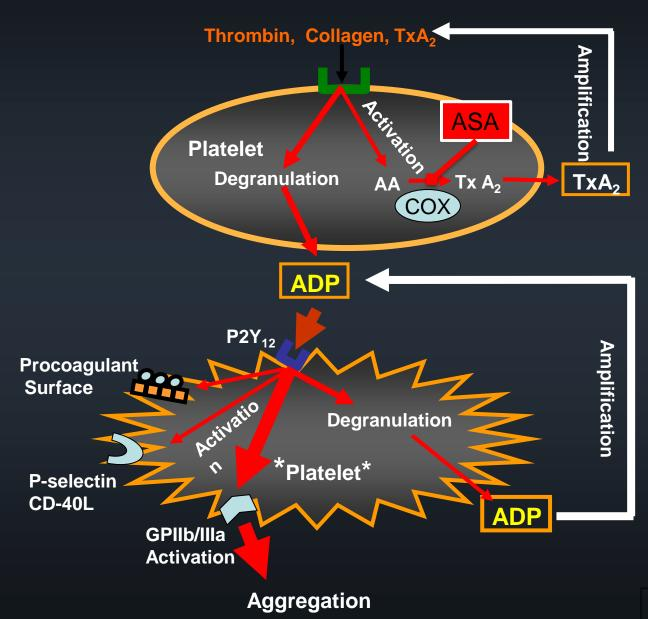
Aradi D et al. Eur Heart J. 2013 Sep 25. [Epub ahead of print]

CONTENTS

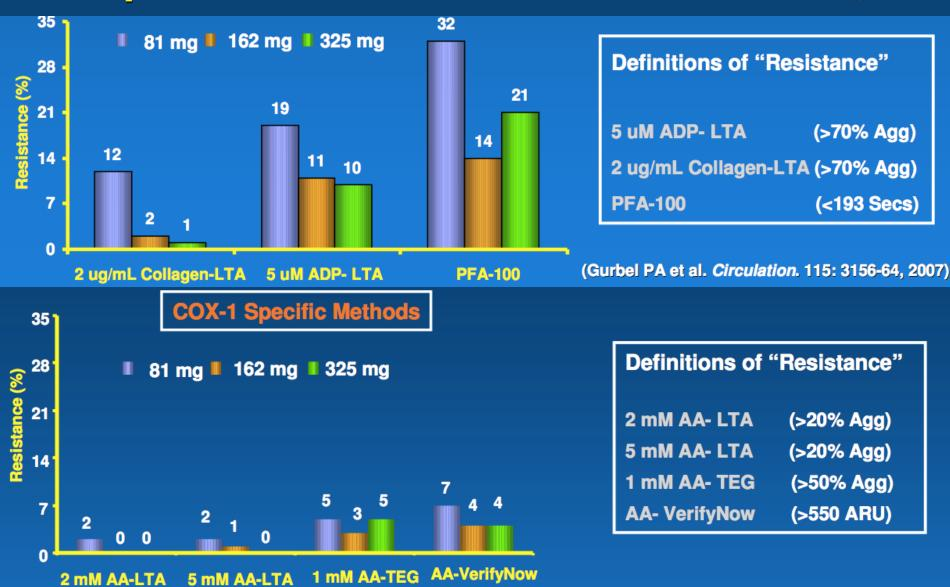
What parameter should we measure?

What device should we use?

- What should we do based on results?
- What patients should we measure?

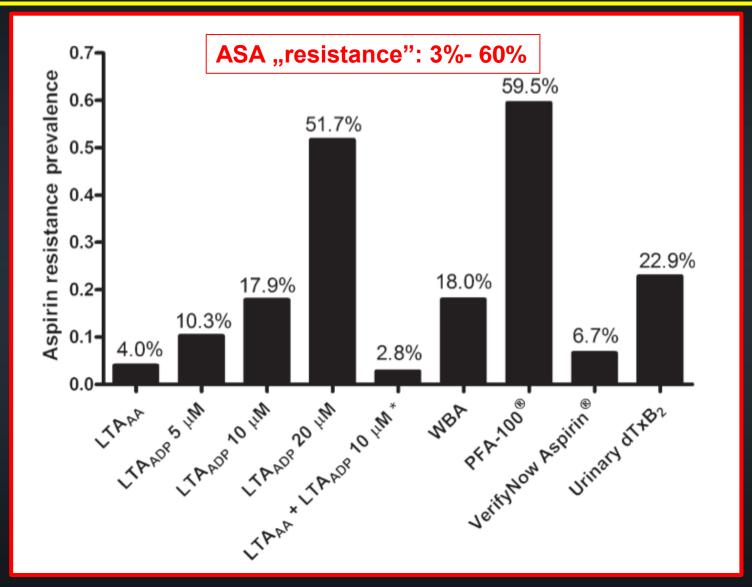


Aspirin-Induced Platelet Effects- ASPECT Study



2 mM AA-LTA

5 mM AA-LTA



ADAPT-DES

Assessment of Dual AntiPlatelet Therapy with Drug-Eluting Stents

11,000 DES pts prospectively enrolled
No clinical or anatomic exclusion criteria
11 sites in US and Germany

PCI with ≥1 non-investigational DES Successful and uncomplicated

(IVUS/VH substudy; Up to 3000 pts enrolled)

Assess platelet function after adequate DAPT loading and GPI washout: Accumetrics VerifyNow Aspirin, VerifyNow P2Y12, and VerifyNow IIb/IIIa assays (results blinded)

Clinical FU at 30 days, 1 year and 2 years

Angio core lab assessment all STs w/1:2 matching controls



clinicaltrials.gov NCT00638794



ADAPT-DES: Relationship between VerifyNow platelet response to DAPT and subsequent 1-year def/prob stent thrombosis (n=8,583)

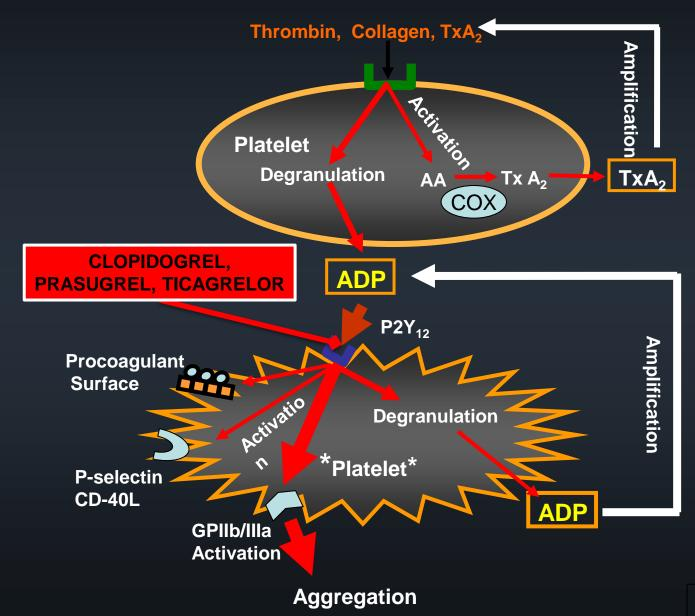
VerifyNow test	Def/prob ST (n=70)	No def/prob ST (n=8,513)	Р
Aspirin ARU	426 ± 58	419 ± 55	0.30
- ARU ≥550	7.2%	5.6%	0.54

Measuring the response to aspirin by platelet function testing is not recommended in patients after PCI.

Ш

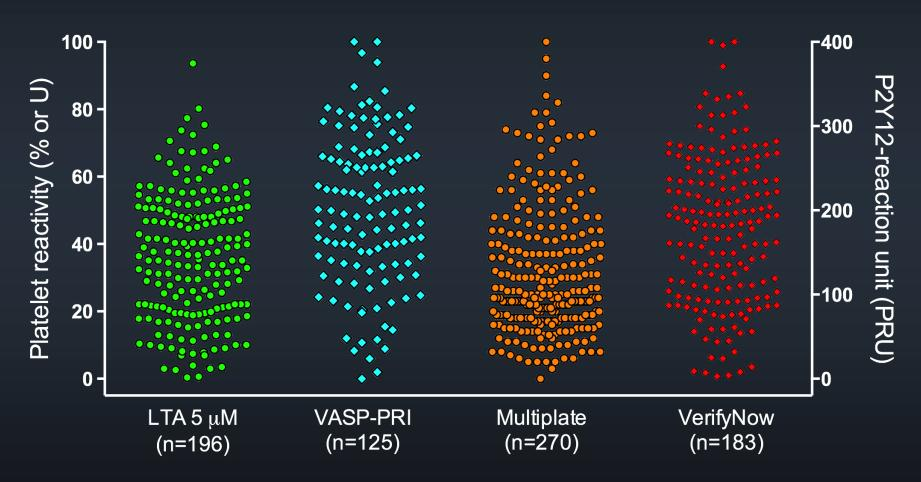
В

- It is highly complicated to measure ASA effect specifically (serum TxA2), no point-of-care assays
- True aspirin "resistance" is very rare <5%
- Most assays that measure "aspirin response", rather assess general platelet reactivity due to inflammation, hyperactivation (COX-1 independent pathways)
- ASA response is NOT a predictor of ischemic events, including ST

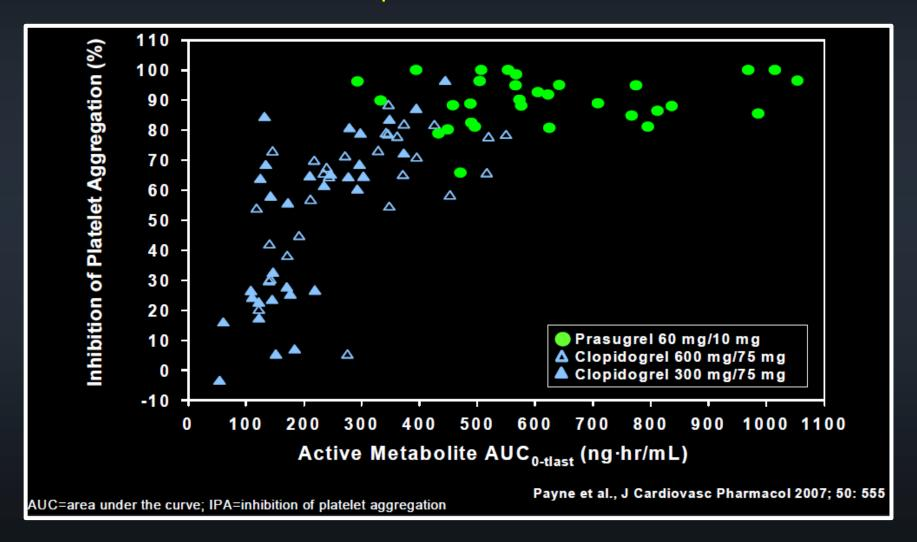


PA Gurbel, modified

After 600 mg clopidogrel loading dose, in patients with stable angina undergoing PCI



Good correlation between platelet function and active metabolite cc

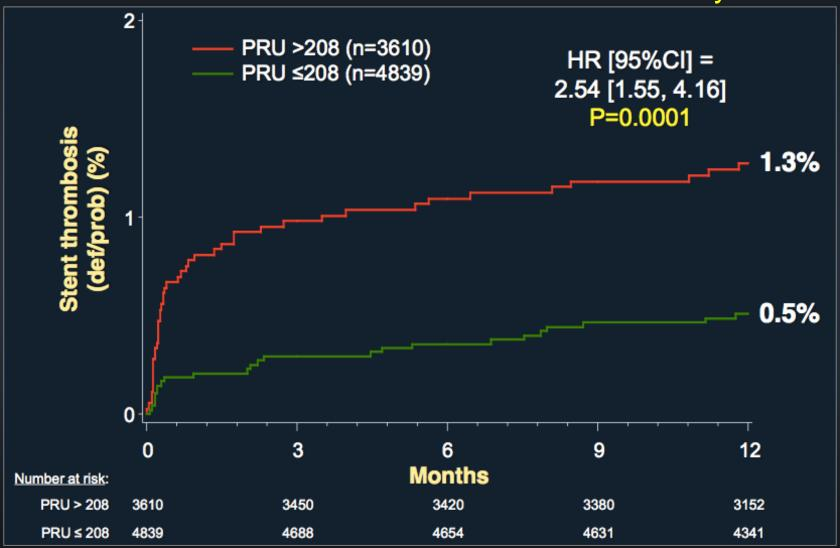


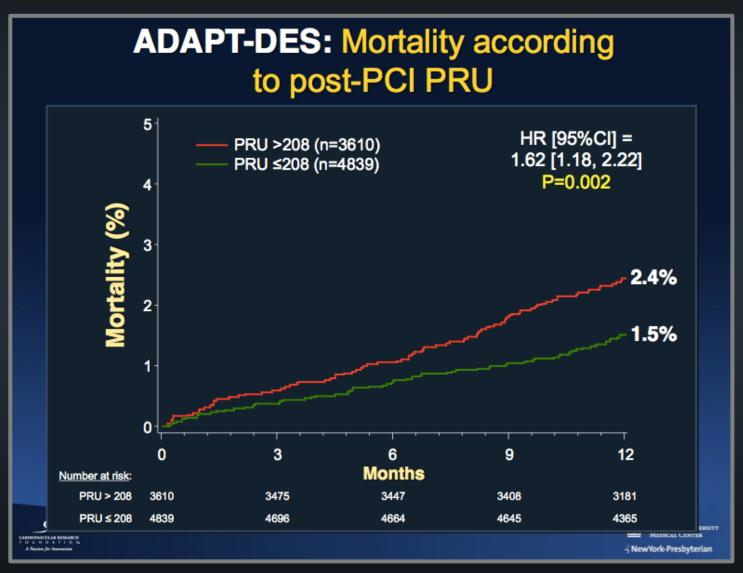
Meta-analysis on the clinical relevance of high on-clopidogrel platelet reactivity (HPR)

13 507 patients, 21 studies

OUTCOME	HTPR	no HTPR	HTPR%	OR [95% CI]	Overall effect	l ²		OR [95%	6 CI]
DEF/PROB STENT THROMBOSIS	3371	5914	36.3%	3.95 [2.68 - 5.82]	p < 0.00001	8%		-	-
NON-FATAL MI	3421	5006	40.6%	2.90 [2.21 - 3.81]	p < 0.00001	0%		-	
CV DEATH	3616	6135	37.1%	3.18 [2.29 - 4.42]	p < 0.00001	0%		-	-
						0.1 0.2	0.5	1 2	5 10
Relative risk of HTPR									

ADAPT-DES: DEFINITE / PROBABLE ST @ 1 year





Stone G et al. Lancet. 2013;382:614-23.

In clopidogrel-treated patients, measuring ADP-dependent platelet reactivity with platelet function assays may be considered to predict the risk of ST.

llb

В

- ADP-stimulated platelet reactivity is a good measure of the PD effect of P2Y₁₂-inhibitors
- High platelet reactivity (HPR) on clopidogrel varies around 20-30% according to the patients studied
- HPR on clopidogrel is a strong (HR>3.00) and independent predictor (p<0.001 in multivariate model) of ST
- ADP-stimulated platelet reactivity is not only a marker of P2Y₁₂inhibitor effect, but also a integrator of patient comorbidities (age,
 STEMI, renal insuff., DM)

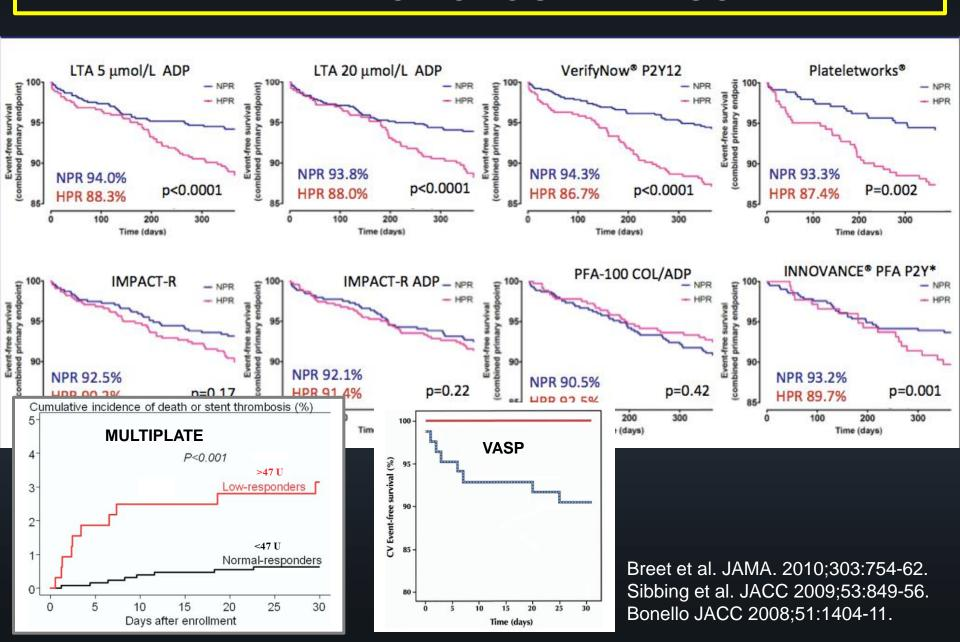
Methods for platelet function assessment

3 MAJOR CRITERIA:

- Predict clinical outcomes? (ST and bleeding)
- Standardized? (universal cutoffs may be applied)
- Point-of-care, easy-to use, bedside available?







Methods for platelet function assessment

VerifyNow™

VERIFYNOW:

Predict clinical outcomes?

Standardized?

Easy-to-use?

LTA:

Predict clinical outcomes?
✓ Born aggregation

Standardized? *

Easy-to-use? *



VASP:

Predict clinical outcomes? <

Standardized? 🗸

Easy-to-use? *
Flow cytometry



MULTIPLATE:

Predict clinical outcomes? <a>Standardized? <a>

Easy-to-use? 🗸



Badimon L -2008- ICCC

Based on the currently available evidence, the recommended assays for monitoring platelet inhibition during $P2Y_{12}$ -inhibitors are the VerifyNow P2Y12 assay, the Multiplate device with the ADP kit and the VASP assay.

lla

В

Although the optimal thresholds to define a higher risk for thrombotic events may depend on the clinical situation and are still under investigation, available evidence suggests 208 PRU with the VerifyNow, 46 U with the Multiplate assay and 50% with the VASP assay.

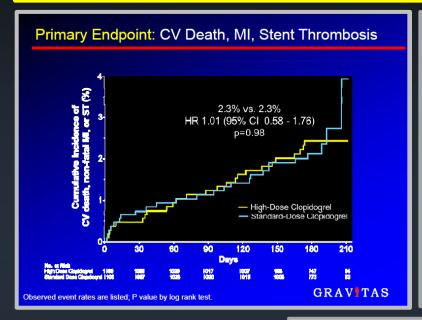
IIb

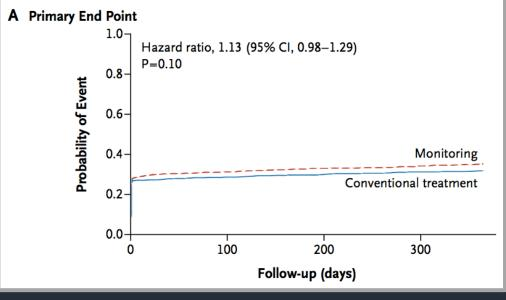
В

LTA is only recommended when no standardized assays are available.

Ш

В





Price MJ et al. JAMA 2011; 305: 1097-105.

Summary of primary and secondary CEC-adjudicated efficacy endpoints						
	Prasugrel N=212	Clopidogrel N=211	p HR (95% CI)			
Days on study treatment(median)	174	174	-			
Primary composite efficacy EP: CV death or MI	0	1 (0.5%)] .			
Key secondary efficacy EPs:			•			
MI	0	1 (0.5%)	-			
Rehospitalization for cardiac ischemic event	2 (0.9%)	4 (1.9%)	0.992 0.99 (0.14-7.03)			
Urgent TVR	2 (0.9%)	1 (0.5%)	-			
Definite ST	0	0	-			
Stroke	0	1 (0.5%)	-			
CV death	0	0	-			
All cause death	0	1 (0.5%)	-			

Collet et al. N Engl J Med. 2012;367:2100-9.

Trenk D et al. J Am Coll Cardiol 2012;59:2159-64.

	GRAVITAS	ARCTIC	TRIGGER PCI
n (study population)	2,214	2,440	423
Patient risk profile			
AMI (%)	10%	27%	0%
STEMI (%)	0.4%	0%	0%
Shock (%)	0%	0%	0%
All-cause mortality	0.8%	2%	0%
Intervention			
High-dose clopidogrel	100%	80%	-
High-dose ASA	-	45%	-
Prasugrel	-	12%	100%
PFT Assay	VerifyNow	VerifyNow	VerifyNow
Results			
1° Endpoint	2.3% vs. 2.3%	31.1% vs. 34.6%	0.0% vs. 0.5%

Price MJ et al. JAMA 2011; 305: 1097-105. Collet et al. N Engl J Med. 2012;367:2100-9. Trenk D et al. J Am Coll Cardiol 2012;59:2159-64.

....NO RANDOMIZED STUDY ON THE USE OF PLATELET FUNCTION TESTING IN HIGH-RISK ACS PATIENTS APPLYING PRASUGREL/TICAGRELOR IN HPR SUBJECTS

In patients with acute coronary syndrome undergoing PCI, prasugrel and ticagrelor should be the preferred choices over clopidogrel unless contraindications exist and routine platelet function testing is not recommended.

In stable angina patients after uncomplicated PCI, standard-dose clopidogrel should be preferred and routine platelet function testing is not recommended.

Ш

B

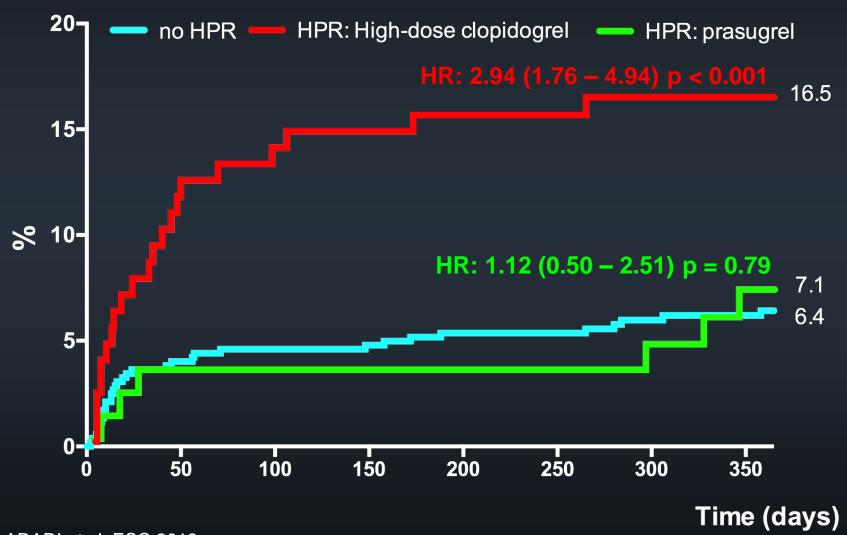
BUT: there is a REGISTRY....

PFT-GUIDED ANTIPLATELET THERAPY

	GRAVITAS	ARCTIC	TRIGGER PCI	PÉCS REGISTRY
n (study population)	2,214	2,440	423	741
Patient risk profile				
AMI (%)	10%	27%	0%	84%
STEMI (%)	0.4%	0%	0%	48%
Shock (%)	0%	0%	0%	4.5%
All-cause mortality	0.8%	2%	0%	8.2%
Intervention				
High-dose clopidogrel	100%	80%	-	58%
High-dose ASA	-	45%	-	-
Prasugrel	-	12%	100%	42%
PFT Assay	VerifyNow	VerifyNow	VerifyNow	Multiplate

Price MJ et al. JAMA 2011; 305: 1097-105. Collet et al. N Engl J Med. 2012;367:2100-9. Trenk D et al. J Am Coll Cardiol 2012;59:2159-64.

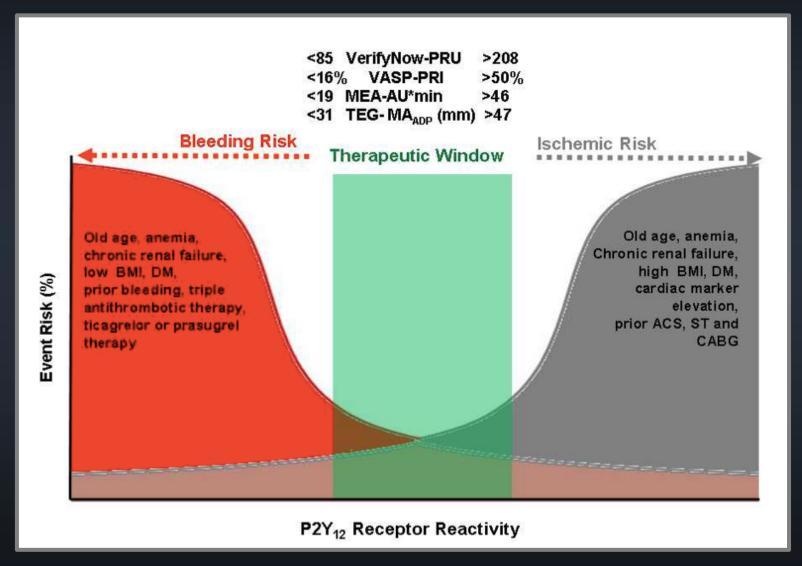
CLINICAL RESULTS: MORTALITY OR STENT THROMBOSIS



ARADI et al. ESC 2013.

In patients with acute coronary syndrome undergoing PCI, prasugrel and ticagrelor should be the preferred choices over clopidogrel unless contraindications exist and routine platelet function testing is not recommended.	III	В
In stable angina patients after uncomplicated PCI, standard-dose clopidogrel should be preferred and routine platelet function testing is not recommended.	Ш	В
Where the availability of prasugrel and ticagrelor is restricted or limited to certain indications, platelet function testing may be considered to identify patients with HPR, who are at heightened risk for thrombotic complications on clopidogrel and require a potent P2Y12- inhibitor (prasugrel or ticagrelor).	IIb	С
Administration of high-dose clopidogrel in ACS patients with HPR is not recommended.	Ш	В

THERAPEUTIC WINDOW: CONSENSUS DOCS



CONCLUSIONS: KEY TAKE-HOME MESSAGES

- ASA testing is not recommended
- HPR during P2Y₁₂-inhibitors is a strong predictor of ST
- LPR during P2Y₁₂-inhibitor Rx may predict major bleeding
- VerifyNow, VASP, Multiplate are recommended assays
- LTA downgraded due to lack of standardization
- When evaluating the clinical impact of platelet function assays, PROGNOSITIC (HR, OR, NRI) rather than DIAGNOSTIC tests (ROC, PPV, NPV) are recommended

CONCLUSIONS: KEY ELEMENTS

- In ACS, prasugrel and ticagrelor are recommended in routine, routine PFT is not recommended
- If prasugrel/ticagrelor are not available or in case of planned clopidogrel treatment in ACS, PFT to test platelet reactivity to ADP may be considered
- Patients with HPR should be switched to prasugrel/ticagrelor, high-dose clopidogrel is not recommended
- In stable angina patients, clopidogrel is recommended and routine PFT is not recommended
- In stable angina patients after ST while being compliant to clopidogrel or who are at high risk for ST may be tested with a PFT

THANK YOU FOR YOUR KIND ATTENTION!

